

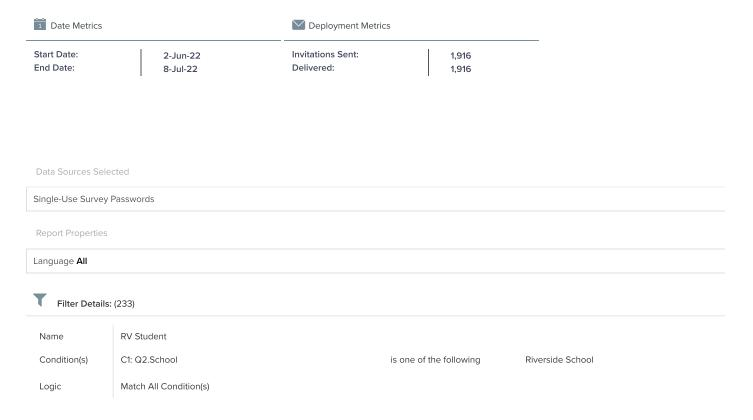
Riverside Elementary School

Grades 3-5

Spring 2022

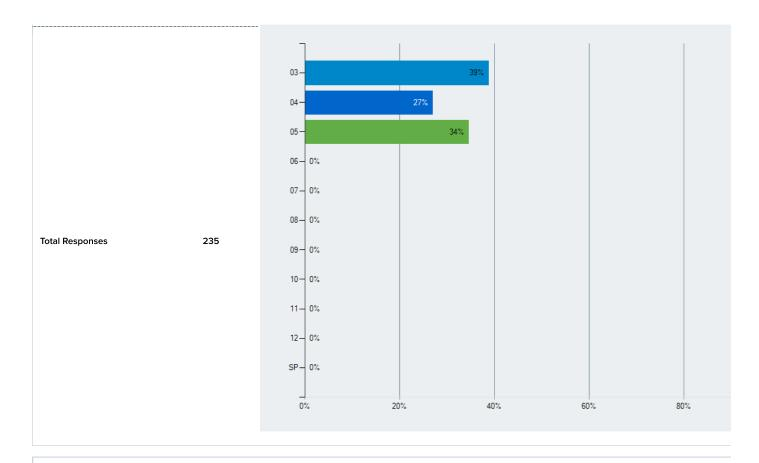
Student Composite	School Belonging	School Safety	Valuing
Scores	(Q4-7)	(Q8-12)	(Q13-16)
Riverside	77%	81%	70%

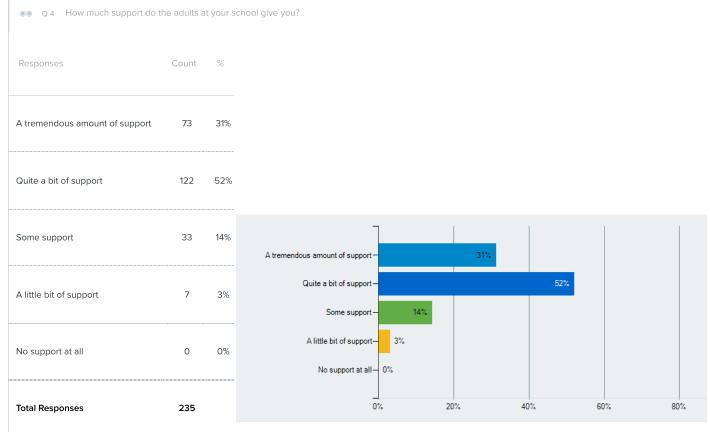
Survey Metrics



Advanced Frequency Report

Q3 Grade		
Responses	Count	%
03	91	39%
04	63	27%
05	81	34%
06	0	0%
07	0	0%
08	0	0%
09	0	0%
10	0	0%
11	0	0%
12	0	0%
SP	0	0%





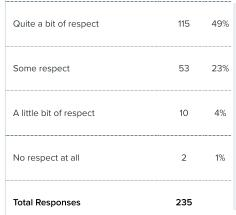
Completely	y understand	55	24%			
Response	S	Count	%			
●● Q5	How well do peo	pple at your schoo	l underst	tand you	as a pers	on?

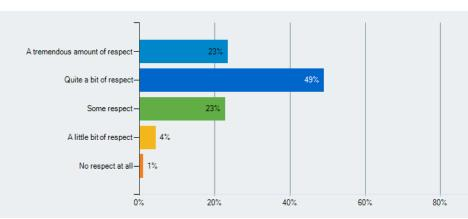
	7		
derstand quite a bit 108 47	Completely understand—	24%	
derstand somewhat 55 24	Onderstand quite a bit—		47%
derstand a little 12 5	Understand somewhat —	24%	
not understand at all 2 1	Understand a little	5%	
	Do not understand at all—	1%	
tal Responses 232	0%	20% 40)% 60'

Q 6 How much respect do students at your school show you?

Responses Count %

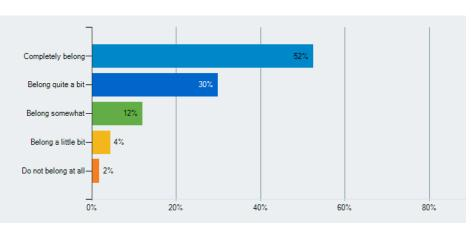
A tremendous amount of respect 55 23%





Q 7 Overall, how much do you feel like you belong at your school?

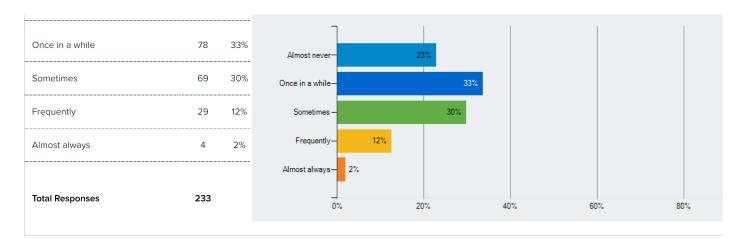
Responses	Count	%
Completely belong	123	52%
Belong quite a bit	70	30%
Belong somewhat	28	12%
Belong a little bit	10	4%
Do not belong at all	4	2%
Total Responses	235	

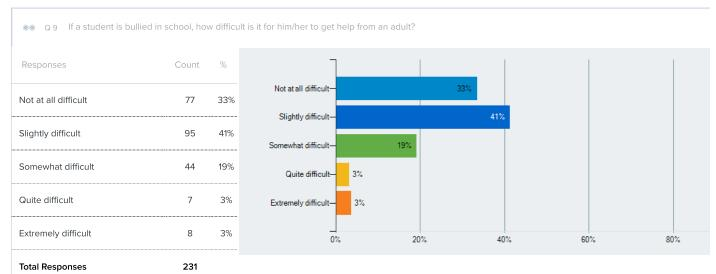


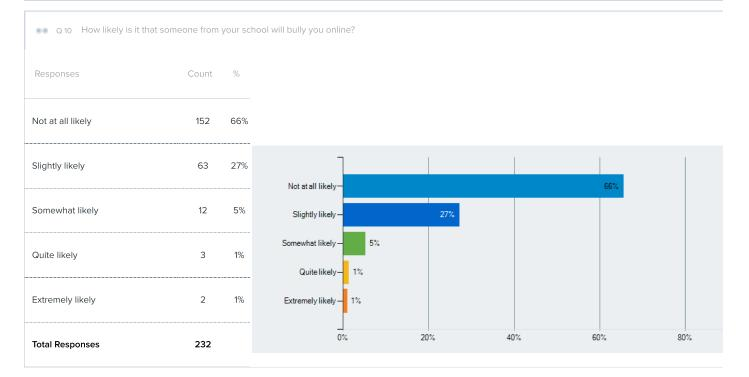
Q 8 How often are people disrespectful to others at your school?

Responses Count %

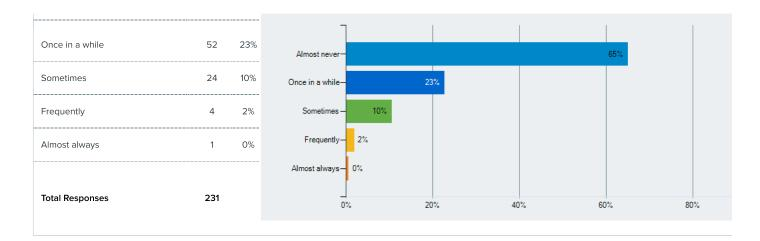
Almost never 53 23%







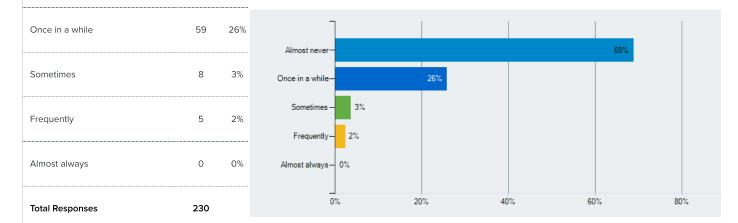
Almost neve	er	150	65%		
Responses		Count	%		
●● Q 11 I	How often do you v	worry about viole	nce at	your scho	ol?



Q 12 How often do students get into physical fights at your school?

Responses Count %

Almost never 158 69%



 $\ensuremath{\,@}\otimes\ensuremath{\,\otimes}$ Q 13 How interesting do you find the things you learn in your classes?

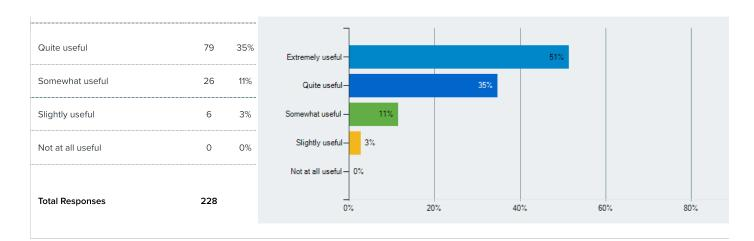
Not at all interesting	1	0%	0%	20%	40%	60%	80%
Slightly interesting	28	12%	Not at all interesting — 0%				
Somewhat interesting	72	31%	Slightly interesting — 12	%			
Quite interesting	97	42%	Somewhat interesting —	31%			
			Quite interesting —		42%		
Extremely interesting	32	14%	Extremely interesting — 1	4%			
Responses	Count	%	1				

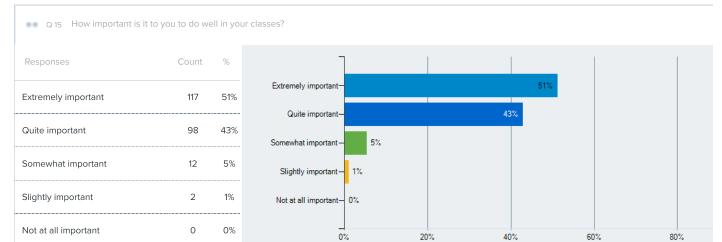
Total Responses 230

Q 14 How useful do you think school will be to you in the future?

Responses Count %

Extremely useful 117 51%





● Q 16 How often do you use ideas from school in your daily life? Responses Count Almost always 30 13% Frequently 71 31% Almost always Sometimes 87 38% Frequently-Once in a while 14% 32 Once in a while-14%

20%

 $oldsymbol{\mathsf{A}}$ Q 17 What is one thing that one of your teachers does that you want all of your teachers to do?

3%

Almost never-

0%

7

227

229

Click here to read responses

Total Responses

Almost never

Total Responses

Percentage values may exceed 100% because of rounding.